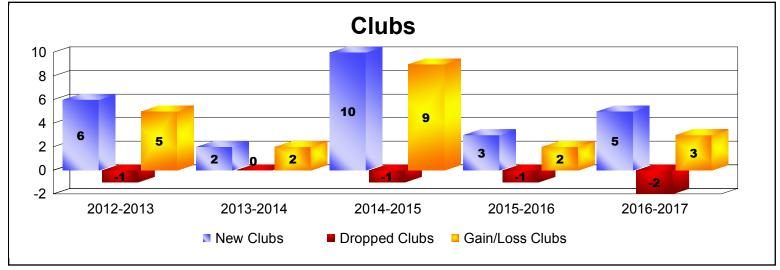
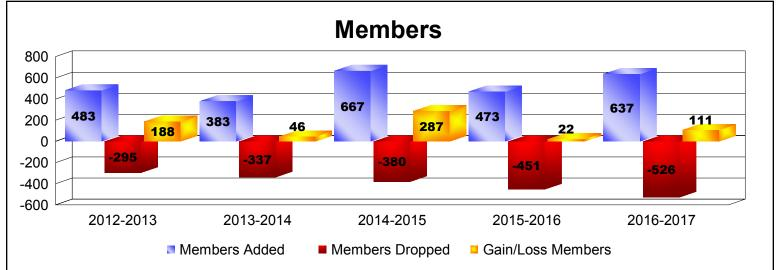
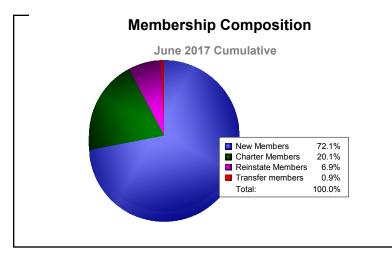
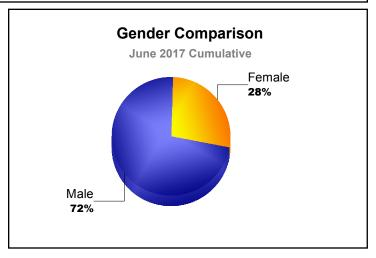
District 308 B1 As of June 2017 Cumulative

Year	New Clubs	Dropped Clubs	Gain/ Loss Clubs	New Members	Charter Members	Reinstate Members	Transfer Members	Total Member Added	Total Members Dropped	Gain/ Loss Members
2012-2013	6	-1	5	280	171	29	3	483	-295	188
2013-2014	2	0	2	307	57	16	3	383	-337	46
2014-2015	10	-1	9	370	273	15	9	667	-380	287
2015-2016	3	-1	2	378	73	14	8	473	-451	22
2016-2017	5	-2	3	459	128	44	6	637	-526	111
Average	5	-1	4	359	140	24	6	529	-398	131









MBR0065 Page 1 of 1 7/21/2017 12:50:10PM